







1)anda¥ Scanner





Smaller and Lighter Only 138g 221x27x25mm



Faster and More Accurate 1 min ultra-fast scan 7 µm ultra-high accuracy



Plug and Play No power adapter needed




New Designed Tip White Silver 50-100 autoclaving cycles More ergonomic





New Collection

The art of intraoral scanners







Silence Operating Process Transforming your dental appointment into a calming and stress-free experience.



One Button, Infinite Control Control should be effortless, and innovation be intuitive. This design is aimed to simplify your interaction with products. With just a single press, you saved the effort to point with a mouse.

Montion Sensing



This innovative technology allows you to control your devices without any redundant touch, which provides you a hygienic operating environment.

Anti-fogging Technology

Our innovative instant heating technology prevents the frustration of fogged lens.



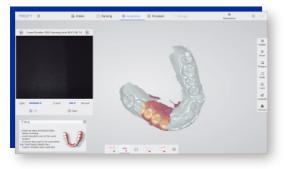
Ergonomic Efficient Innovative

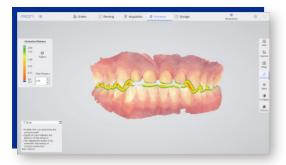


SOFTWARE FEATURES











Undercut Check

Auxiliary confirmation in place, colour gradient indicates undercut, accurate prediction, and improves the communication efficiency between doctors and technicians.

Margin Line Drawing

Draw accurate and clear margin lines, linking doctors and technicians to reduce rework.

Pre-preparation Scan

Obtain pre-preparation tooth state, retain bite data, and reshape the original good teeth.

Bite Check

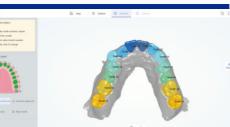
Color gradient indicates distance, accurately judges the restoration distance and assists in improving the effect of tooth preparation.

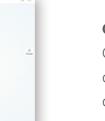
Lock Data

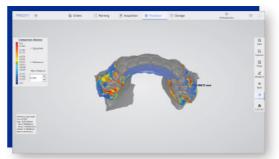
Locks the tooth position to prevent data loss and reject excess data interference.













models.

Color Switch

True color jaws, clearly restore details, one click to switch colors, and check model data comprehensively.

Al Intelligent Scan

Easily identify soft and hard tissues, eliminate redundant data, and make accurate dental

Orthodontic Simulation

Generate simulation animations to help doctors and patients communicate, share quickly, and promote orders.

Disease Course Monitoring

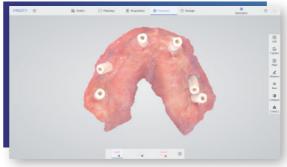
Full-cycle diagnosis and treatment monitoring, comparative observation of model differences, simultaneous analysis, comprehensive upgrade of diagnosis and research.

Cuff Tool

Clear cuff data, avoid tissue interference and lock automatically, significantly improving data reliability.

APPLICATIONS











SPECIFICATIONS

PRODUCT INFORMATION

Category	PANDA smart
Anti Fog System	Intelligent Heating
Accuracy	≤7µm
Precision	≤5µm
Handpiece Weight	138g (192g with cable)
Handpiece Dimension	221x27x25mm
Handpiece Enclosure	High-strength Aviation Aluminum Alloy
Scan Field	18x16mm
Scan Depth	0-20mm
True Color	Full HD
Tips	x6 (Autoclavable)
Tip Autoclave Cycle	50-100 Times
Data Interface	USB3.0
Cable Length (m)	1.85m





Category	PANDA smart
Types of Scanning	Orthodontics, Implant, Restoration
Image Capture	Yes
3D Data Preview	Yes
Output Files	STL, PLY, PTY (Encrypted for user)
Cloud Service	Yes
Cloud Service Price	5GB/Free
Direct Compatibility with Dental CAD	Exocad*
Main Image Processing Tools	Trim/Edit/Recover/Lock, etc.
Margin Line Drawing	Yes
Occlusal Match	Yes
Undercut	Yes
Data Comparison	Yes
Al Technology	Auto Tissue Remove, Overlap Correct, etc.
Software License	Free
Software Upgrade	Free
Transfer Data with API	Available

PC REQUIREMENTS

Category	PA
CPU	Inte
RAM	160
Hard Disk	SSI
GPU	RT
Operating System	Wi
Display	Res

*Check the PC Recommendation Catalog on our website for more detail.

WARRANTY

Category	PAN
Standard Warranty	2 y
Extended Warranty	2 y

*All names, logos, brands and other trademarks featured or referred to within this brochure are the property of their respective trademark holders.





NDA smart

tel i7-12700H/Intel i7-11800H or above

G/32G

SD 512G or above

X2060/RTX3060 or above

indows10/11 64bit

esolution 1920×1080 and above

NDA smart

years

years more available

CUSTOMER SUPPORT

Email: support@freqty.com Toll Free Number (USA): 888-855-2562 WhatsApp (Global): +86 18108286761

